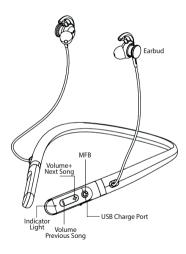


FCHARGE USER MANUAL

For better sound quality experience, suggest use IOS 8.0/ Android 4.3 or above operating system.

Product Introduction



PAIRING STEPS

Press and hold 5s



NOTE: The headset will power off automatically 3 minutes without connection.

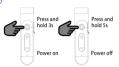
Under power-off status, press and hold the MFB until the indicator light fleshes red and blue alternatively, then the Headset enters the pairing mode.



Turn on Bluetooth on your mobile and select "Boult Audio Probass" to connect. Turn off Bluetooth of the mobile, and repeat the step above to connect with the second mobile.

IMPORTANT FEATURES

Power on\off (b)



Power on:- Press and hold the multifunction (MFB) for 3s until the BLUE light flashes.

Power off:- Press and hold the (MFB) for 5s till the RED light on for 2s.

Call answer (



Call answer:- answer by your phone or press the MFB.

Call End



Call End:- End by your phone or press the MFB.

Call Reject %



Call Reject:- Reject by your phone or press and hold the MFB for 2s.

Last Number Redial 📞



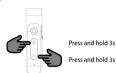
Quickly tap the MFB twice to redial the last dialed phone number.

Play Music 🎜



Play Music:- Press the MFB to play/pause music under music playing status.

Track Control



Track control:- Press and hold the "Volume+" button for 3s to skip to the next song. Press and hold the "Volume-" button for 3s to play the previous song.

Volume Adjust 📢



Volume adjust-Tap the "Volume+" or "Volume-" button to increase or decrease the volume.

Voice Prompt

- you will hear "power on" when the Headset is power on.
 you will hear "power off" when the Headset is powered
- off.
 You will hear "connected" when the Headset is paired.
- You will hear "low battery" when the Headset is in low power status.

Warning:

- Use and keep the Headset under ambient temperatures.
 - don't throw it in case product damage caused.
 Don't disassemble, repair or alter the Headset.
- Don't clean the Headset with chemical solvent.
- Use a USB charger of DC5V to charge the Headset if necessary.
- high temperature environment (60/140) in case of danger.

Don't discard the Headset at random, or put it into fire or

Accessories:

- Instructions x 1pc
 - USB charging cable x 1pc
 - Earbuds x 3pcs