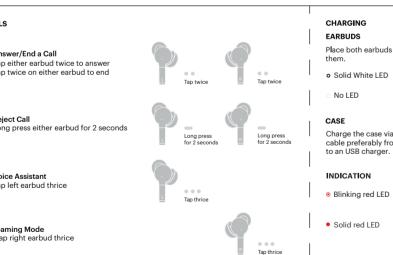

# **FRONT**

### PACKAGE CONTAINS CONTROLS SPECIFICATIONS POWER ON · Earbud weight: 3.5 grams each earbud The earbuds will automatically turn when Make sure your earbuds are fully charged. they are taken out of the charging case. Play/Pause Speaker driver size: 9mm • On your paired devices, delete/remove Noise Bare Buds Tap either earbud twice Supported profiles: HFP, A2DP, AVRCP, HSP from the list of paired devices in the Bluetooth menu. POWER OFF Bluetooth version: V5.3 • Take out the earbuds from the charging case. The earbuds will automatically turn • Earbud charging time: Up to 1 hour Noise Bare Buds x 1 off once placed inside the charging · Tap the right/left earbud for 5 times. Previous Song Working voltage: 3.2V-4.2V case with the lid closed. Long press the left earbud for · Place both the earbuds inside the charging case and Standby time: Up to 240 hours 2 seconds repeat the pairing process. • Playtime: Up to 6 hours • Open the charging case and take out the earbuds. • Bluetooth range: 10 m **(**) nois∈ Next Song · Turn on the Bluetooth of your device. Waterproof rating: IPX4 Long press the right earbud for CHOOSING YOUR EAR TIP SIZE Working temperature: 0-45°C · Select Add Device and from the list of devices, select Noise Bare Buds. Long press for 2 seconds · Earphones are fitted with medium-sized tips. Your Noise Bare Buds are now paired with your CHARGING CASE SPECIFICATION USB Type-C charging However, if you find they don't fit perfectly. Charging Case x 1 device and ready to use. · Charging case weight: 29 grams Volume Up please remove and try the small and large ear Note: Your Noise Bare Buds will automatically During music: Tap the right earbud once · Charging port: Type-C connect to the last paired device as soon as you take During calls: Long press the right earbud · Number of earbud charges from case: Follow the images and chart to learn how to them out of the charging case. Up to 3 times wear the earbuds in the right manner. · Case charging time: Up to 1.5 hour The earbuds will power off in case if no connection Volume Down · Total playtime with charging case: or activity for 5 minutes. Sma**ll** Ear Tips Medium Ear Tips Large Ear Tips During music: Tap the left earbud once Up to 24 hours During calls: Long press the left earbud

# **BACK**



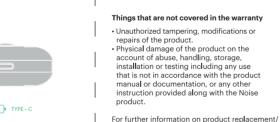




4 Charging

Fully Charged





WARRANTY

including accessories against manufacturing

refund related queries, please refer to the terms

and conditions mentioned in our online return policy section on www.gonoise.com.

defects (if any) for 1 year from the date of

### WARRANTY REGISTRATION The warranty covers your Noise product,

www.gonoise.com/pages/ warranty-registration

# SUPPORT AND SERVICE

1 YEAR LIMITED WARRANTY



CUSTOMER QUERY

For any assistance, please reach out to us at support.gonoise.in

# SAFETY FOR YOU AND YOUR Noise Bare Buds

Follow these tips so you can get the best out of your Noise Bare Buds.

Do not expose ear buds to liquids, moisture or humidity. It has electronics and a battery in it.

damp cloth if and when necessary.

Remove and clean the earbud tips

enjoy the best sound possible.

regularly, to ensure that you always

Do not expose it to extremely high or

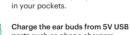
Don't throw the ear buds in a fire to

low temperatures as this may damage

the battery or even deform the plastic parts.




Try not to drop the ear buds and keep it away from sharp objects such as keys



There are no user serviceable

parts inside it.

Don't try to disassemble the ear buds.



Never listen to music at high volumes or you may permanently damage your hearing.

Pay attention to your surroundings and dispose it. The internal battery may explode. never wear ANY headphones while riding, driving or walking in traffic.

**Bare Buds** Please refer to this manual before using the product